

COMPLETE BEDROOM FURNITURE SOLUTIONS



SLIDING • HINGED • MADE TO MEASURE















We also offer beautiful hinged door

bedroom furniture solutions. These

can be both fitted or freestanding.

Whether you prefer the natural

warm look of solid timber, or a

vivid colour to really brighten

your bedroom, whatever your

that's why every product we

warranty as standard.

preference, we can look after you.

All our products are built to last,

offer comes with a 5-year limited











We are a leading innovator in the bedroom furniture manufacturing industry, based within the West Midlands. We are dedicated to delivering the highest quality product, at an affordable price, with service that redefines excellence.

Our made-to-measure sliding doors are handcrafted in our factory by our experienced team, seeking to work to the lead time you need. The wide range of frame colours and designs, alongside the host of glass and timber décors, will leave you able to create the dream bedroom you were looking for:

Why don't you visit our website: www.g-s-trade.com or scan the QR Code and use our door configurator to create your own perfect bedroom furniture solution.

SLIDING COLLECTION


- 04 TRENT
- 06 AVON
- 08 THAMES
- 10 EDEN
- 12 Glass Décors
- 14 MFC Décors 15 Door Designs
- 16 Soft Close & Buffers
- 17 Internal Wardrobe Furniture

HINGED COLLECTION

- 18 BARNBROOK
- 20 CARMEN
- 22 DERWENT
- 24 ALASKA
- 26 PEMBROOK
- 28 Wardrobe Accessory Options
- 30 Handles & Accessories
- 32 Bespoke Furniture Solutions
- 34 Manufacturing

Cover Images: TOP: Trondheim Ash split with Silver Mirror in Natural Silver Thames / GSH8 Split. BOTTOM: Cashmere Barnbrook.








- Steel Profile
- 9 Colour Options
- Colour Co-ordinated Track
- Soft Close & Buffers available

Our Most Cost Effective Solution










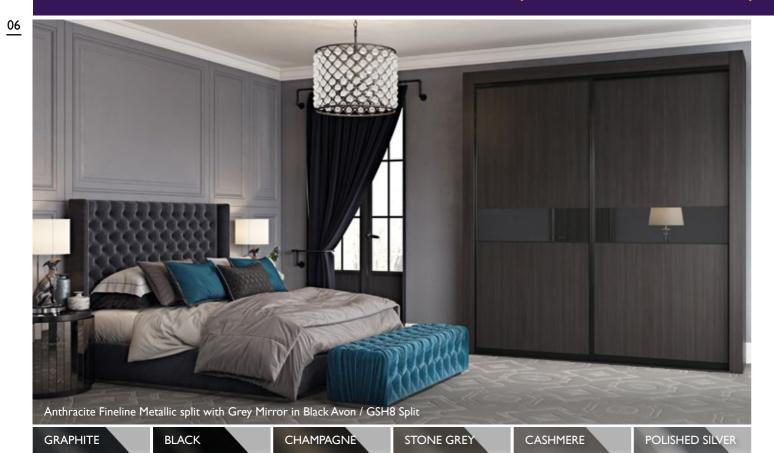




- Aluminium Profile
- 8 Colour Options
- Colour Co-ordinated Track
- Soft Close & Buffers available

Stylish and Sleek








- 12 Glass Décors
 14 MFC Décors
 15 Door Designs
 16 Soft Close & Buffers
 17 Internal Wardrobe Furniture
 28 Wardrobe Accessory Options
 30 Handles & Accessories
 32 Bespoke Furniture Solutions







• Aluminium Profile

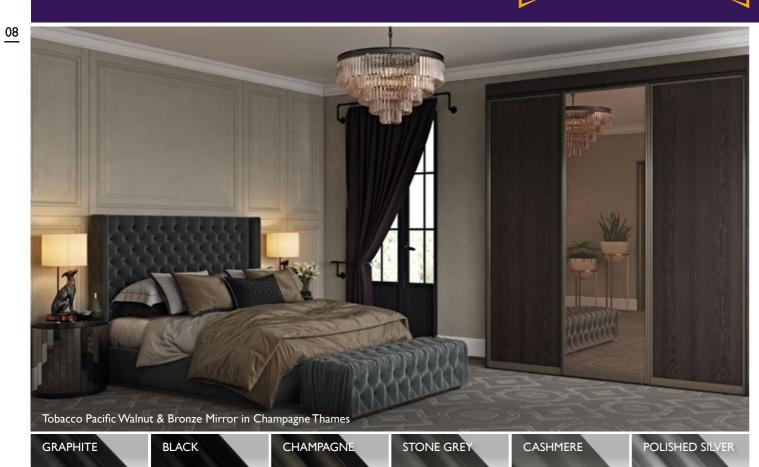
• 8 Colour Options

• Colour Co-ordinated Track

Soft Close & Buffers available

Elegantly Featured














- Aluminium Profile
- 4 Colour Options
- Colour Co-ordinated Track
- Soft Close & Buffers available

A Premium Quality System, with its Distinctive Frame









- 12 Glass Décors14 MFC Décors

- 15 Door Designs
 16 Soft Close & Buffers
 17 Internal Wardrobe Furniture
 28 Wardrobe Accessory Options
- 30 Handles & Accessories 32 Bespoke Furniture Solutions

GLASS DÉCOR OPTIONS


	— BEST PRICED OPTIONS —	ST PRICED OPTIONS — PREMIUM OPTIONS —		PREMIUM	——— DELUXE OPTIONS ———	
	SILVER MIRROR	SOFT WHITE	PEARL WHITE	PASTEL GREEN	CITRINE	SATIN PURE WHITE
12	GREY MIRROR	CASHMERE	LIGHT BEIGE	SAGE GREEN	ROSE QUARTZ	SATIN CASHMERE
	BRONZE MIRROR	CHALK GREY	DAKAR	PASTEL BLUE	PINK NUDE	SATIN DAKAR
	PUREWHITE	CLASSIC GREY	CLASSIC BEIGE	SEA GLASS	ORANGE TANGERINE	SATIN STONE GREY
	OCEAN WHITE	STORM GREY	LIGHT BROWN	MOON STONE	RED LUMINOUS	SATIN STONE GREY
	BLACK	METAL GREY	METAL TAUPE	BLUE SHADOW	DARK RED	SATIN SILVER
	SILVER CRACKLE	STONE GREY	CLASSIC BROWN	BLUEVINTAGE	FUCHSIA	SATIN BRONZE
	ARRISED & POLISHED EDGE MIRROR / GLASS AVAILABLE	GRAPHITE	MOCHA	ANTHRACITE	AUBERGINE	SATIN GREY SILVER
	Get in touch for details	STARLIGHT BLACK	RICH ALUMINIUM	CELESTIAL	WE ALSO OFFER CLEAR 6mm TOUGHENED GLASS	SATIN BLACK

DOOR DESIGNS

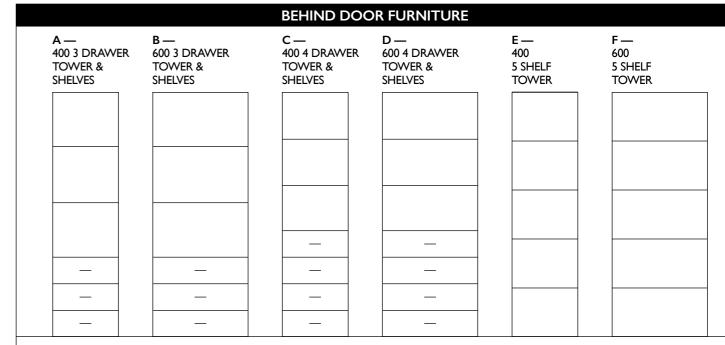
STOCKED RANGE

Any décor from Egger's 'Decorative Collection' can also be sourced for your furniture requirements.





(BESPOKE SIZING AVAILABLE)

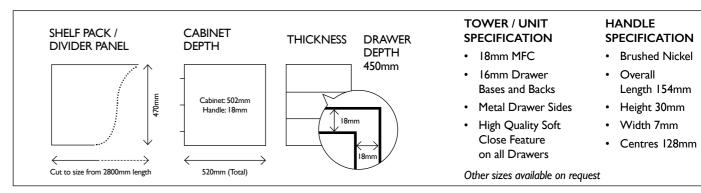


INTERNAL WARDROBE FURNITURE


INTERIOR COMPONENTS	HEIGHT (mm)	DEPTH (mm)	WIDTH (mm)	DRAWERS	SHELVES
A — 400 3 DRAWER TOWER & SHELVES	2050	470	400	3	3
B — 600 3 DRAWER TOWER & SHELVES	2050	470	600	3	3
C — 400 4 DRAWER TOWER & SHELVES	2050	470	400	4	3
D — 600 4 DRAWER TOWER & SHELVES	2050	470	600	4	3
E — 400 5 SHELFTOWER	2050	470	400	0	5
F — 600 5 SHELFTOWER	2050	470	600	0	5

FREESTANDING FURNITURE


G — 400 2 DRAWER CHEST		I — 400 3 DRAWER CHEST — —	J — 600 3 DRAWER CHEST — —	K — 400 4 DRAW CHEST — — —	ER 600 4 DR CHEST	AWER
	_	_	_	_	-	_
INTERIOR COMPONENTS		HEIGHT (mm)	DEPTH (mm)	WIDTH (mm)	DRAWERS	SHELVES
G — 400 2 DRAWI	ER	540	520	400	2	N/A
H — 600 2 DRAW	ER	540	520	600	2	N/A
I — 400 3 DRAWE	R	745	520	400	3	N/A
J — 600 3 DRAWE	R	745	520	600	3	N/A
K — 400 4 DRAWE	ER .	948	520	400	4	N/A
L — 600 4 DRAWE	R	948	520	600	4	N/A













• 18mm Vinyl Wrapped

• 80mm Style

Classic Style





BARNBROOK



BEST SELLING DÉCOR OPTIONS

MATT CASHMERE

MATT LIGHT GREY



MATT PURE WHITE

17 Internal Wardrobe Furniture 28 Wardrobe Accessory Options

30 Handle & Accessories

32 Bespoke Furniture Solutions







- 18mm Vinyl Wrapped
- 70mm Style

<u>20</u>

Elegant Style

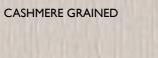




CARMEN



BEST SELLING DÉCOR OPTIONS



MATT PURE WHITE



MATT DUST GREY

MATT GRAPHITE

- 17 Internal Wardrobe Furniture
- 28 Wardrobe Accessory Options
- 30 Handle & Accessories
- 32 Bespoke Furniture Solutions









<u>22</u>

BEST SELLING DÉCOR OPTIONS Sleek Style



Dust Grey Gloss Derwent





MATT CASHMERE

MATT LIGHT GREY



MATT WHITE

PURE SURFSIDE ASH

- 17 Internal Wardrobe Furniture
- 28 Wardrobe Accessory Options
- 30 Handle & Accessories
- 32 Bespoke Furniture Solutions







Minimalistic Style Recessed Handles

HINGED COLLECTION



ALASKA



BEST SELLING DÉCOR OPTIONS MATT CASHMERE

LIGHT GREY GLOSS



MATT PURE WHITE

URBAN OAK GRAINED

- 17 Internal Wardrobe Furniture
- 28 Wardrobe Accessory Options
- 30 Handle & Accessories
- 32 Bespoke Furniture Solutions







<u>26</u>

BEST SELLING DÉCOR OPTIONS Country Style



Meadow Green Pembroo





MATT CASHMERE

MATT LIGHT GREY



MATT GRAPHITE

URBAN OAK GRAINED

- 17 Internal Wardrobe Furniture
- 28 Wardrobe Accessory Options
- 30 Handle & Accessories
- 32 Bespoke Furniture Solutions

THE FINISHING TOUCHES

To allow you to further enhance and customise your design, we have developed a versatile collection of bespoke interior accessories which combines perfectly with a multitude of internal options, designed to make using your new furniture a pleasure.

We offer a premium range of suited pull out accessories. These show in this photograph. They include pull down rails, pull out drawers, shoe racks, trouser racks, jewellery and accessory pull outs, laundry baskets and matching hanging rail.

We also offer a broad array of very cost effective pull outs, that enable you to accessorise your wardrobes on a tighter budget.

Please review our website for details and pricing of the available options.

Why don't you visit our website: www.g-s-trade.com or scan the QR Code and use our door configurator to create your own perfect bedroom furniture solution.







DACE KNOB & CUP FAMILY: 32mmDia Knob and 96mm Cup, Polished Nickel finish



MASON KNURLED HANDLE FAMILY: 38mmDia Knob, I 60mm Handle, Knurled, Black*, Brass* and SS Effect* finishes

WESTON KNOB & D HANDLE FAMILY: 41mmDia Knob and 160mm D Handle.



Brushed Copper finish

30



Matt Black finish



Brushed Brass finish




Brushed Nickel finish



NEWTON KNOB, CUB AND BOW HANDLE FAMILY: 38mmDia Knob, 64mmCC Cup, 96mmCC Bow, SS Effect finish



PHILLIPS KNOB, CUP AND BOW HANDLE FAMILY: 33mmDia Knob, 76mmCC Cup, 96mmCC Bow, Polished Chrome finish



ASKEY D HANDLE FAMILY: I 28mm Handle, Matt Black*, Polished Chrome*, Brass* and Copper* finishes



128mm, Matt Black, Antique Bronze and Copper, Polished Chrome & SS Effect* finishes



MORGAN GLASS KNOB: 30mmDia Knob, Faceted Glass on Polished Chrome finished Base



CONLAN PROFILE HANDLE FAMILY: 128mm Door Lip Profile Handle, Brushed Black* and Brass*, SS Effect* finishes



IRVIN BOSS BAR HANDLE: 128mm Handle, SS Effect* finish



MCLEOD GLITTER D HANDLE: I60mm D Handle, Polished Chrome finish with Glitter Fascia



SOFT CLOSE DRAWER: Component or Assembled Supply, 450mmD, Shallow & Pan, Anthracite finish



KNOWLES PROFILE HANDLE FAMILY: 128mm Door Lip Profile Handle, Brushed Grey*, Black* and Brass* finishes


HANDLES & ACCESSORIES

Further details and pricing available via our website www.g-s-trade.com

*These handles also available in long lengths



LED STRIP DOWNLIGHT: Rechargeable Battery, PIR Sensor, 200 and 400mm, Silver or Black Casing



WARDROBE RAIL: 3m length, 30x15mm Oval, 0.6mm gauge, Polished Chrome finish



SOFT CLOSE HINGE & PLATE: Full Overlay, 110deg & Wide, 0mm Plates, 25 Year Warranty



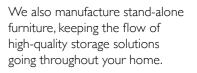
WARDROBE RAIL END SUPPORT: Open Horseshoe Support for 30x15mm Oval, Polished Chrome finish



WARDROBE RAIL MID SUPPORT: For 30x15mm Oval, Polished Chrome finish



BESPOKE FURNITURE



Please get in touch with your requirements.



32











Our made-to-measure sliding doors are handcrafted in our factory by our experienced team, seeking to work to the lead time you need. The wide range of frame colours and designs, alongside the host of glass and timber decors, will leave you able to create the dream bedroom you were looking for:



WORKING IN PARTNERSHIP WITH



Images, designs and colours herein are for illustrative purposes only. Whilst every effort has been made to accurately match the colours confirmed in this brochure with our available range, they may differ when manufactured. Please use this brochure as a guide only.